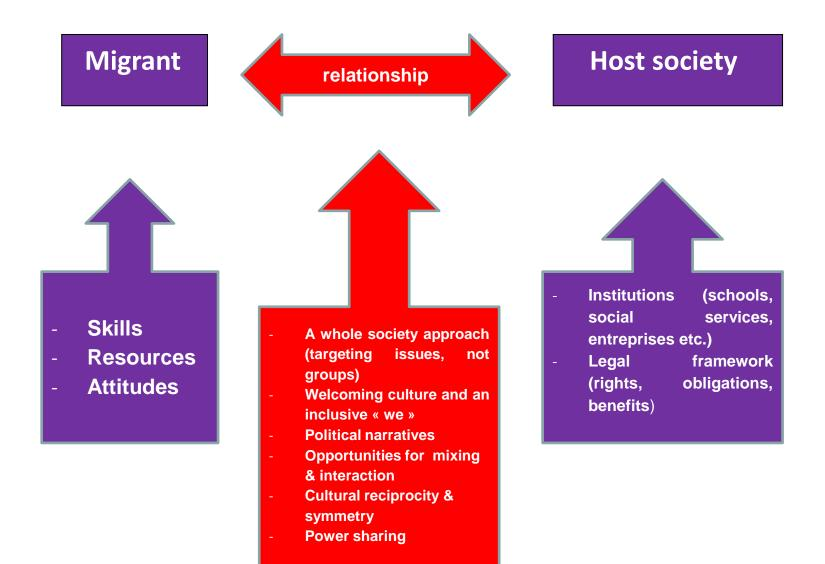
INTERCULTURAL CITIES Making diversity work



Rethinking integration strategies



Victim



Exotic other







From asymmetrical relations

To symmetrical relations

TO PEOPLE WITH RESOURCES

INTERCULTURAL INTEGRATION NORMATIVE BASIS

- analysis of a solid body of research
- A range of European standards
- analysis of leading city practice

INTERCULTURAL INTEGRATION KEY FEATURES

- A framework of values
- Focus on similarities
- Cultural reciprocity & symmetry
- Building cultural competence
- Encouraging mixing and interaction
- Diversifying
 Governance/power sharing

INTERCULTURAL INTEGRATION NORMATIVE BASIS

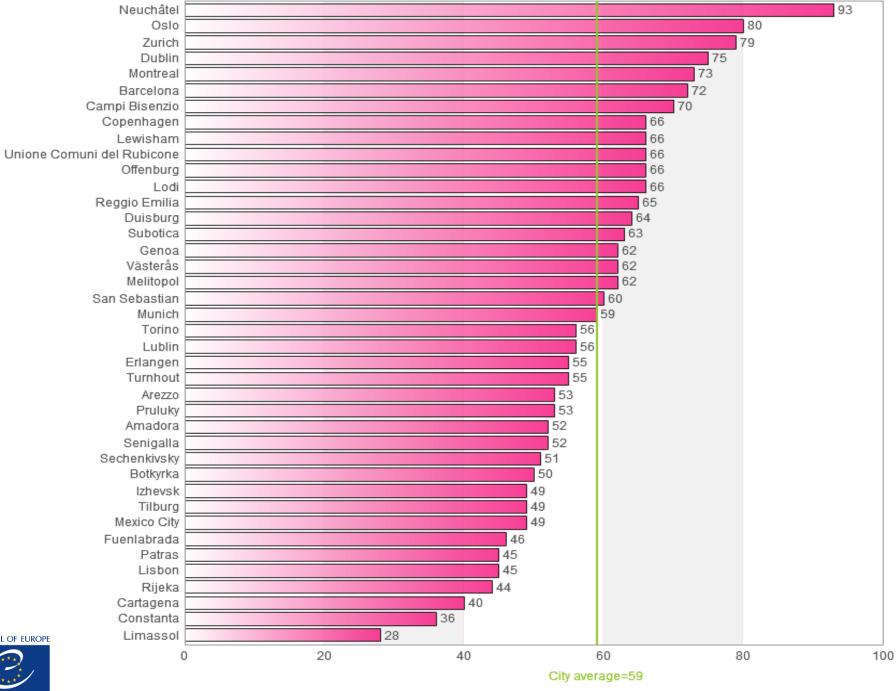
- analysis of a solid body of research
- A range of European standards
- analysis of leading city practice



TOOLS

- INDEX: diagnostic and benchlearning tool
 - Step-by-step guide: methodological know how
- Policy briefs: content know how
- Expertise for local intercultural strategies
- The Network: peer learning and mentoring





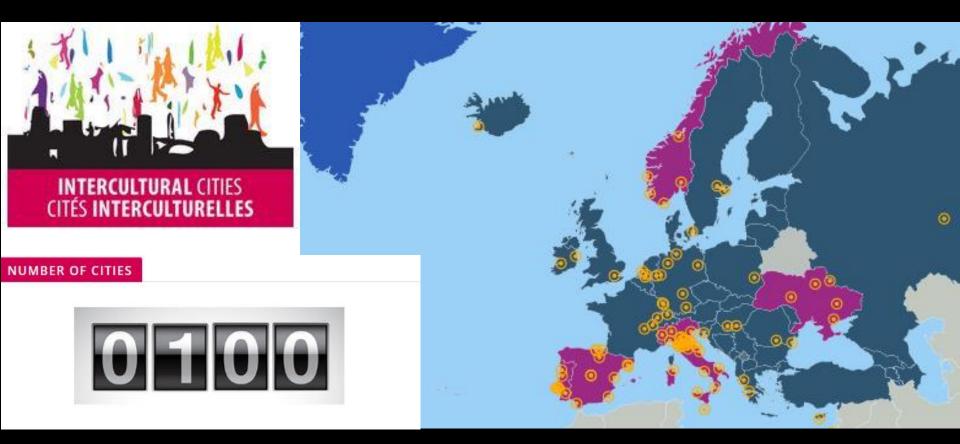
COUNCIL OF EUROPE

CONSEIL DE L'EUROPE

City Index

PARTICIPATING CITIES





Going global



Montreal Rochester

Mexico

city

Europe Jordan, Morocco

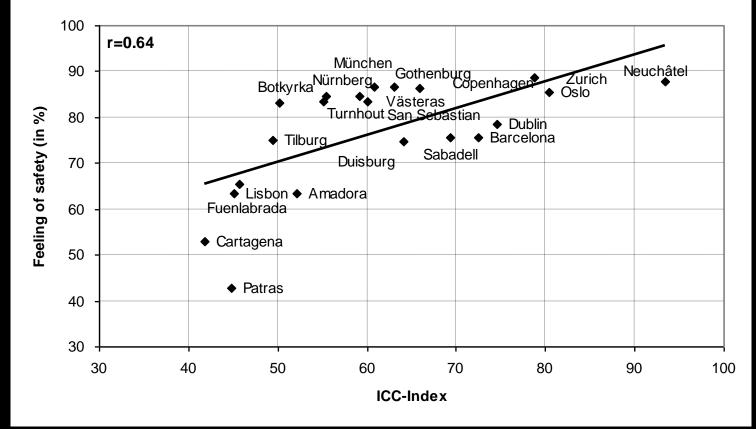
Tokyo Hamamatsu

Bellarat



How do we know that Intercultural integration works?

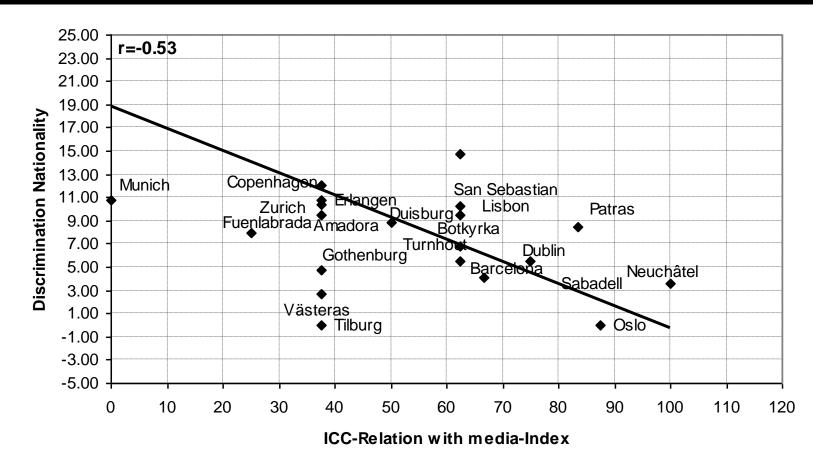
Relation between the ICC-Index and Safety



Note: Percentage of people who feel 'safe' or 'very safe' in local area after dark. Source: European Social Survey 2008.



Relation between the ICC-media and reported Discrimination

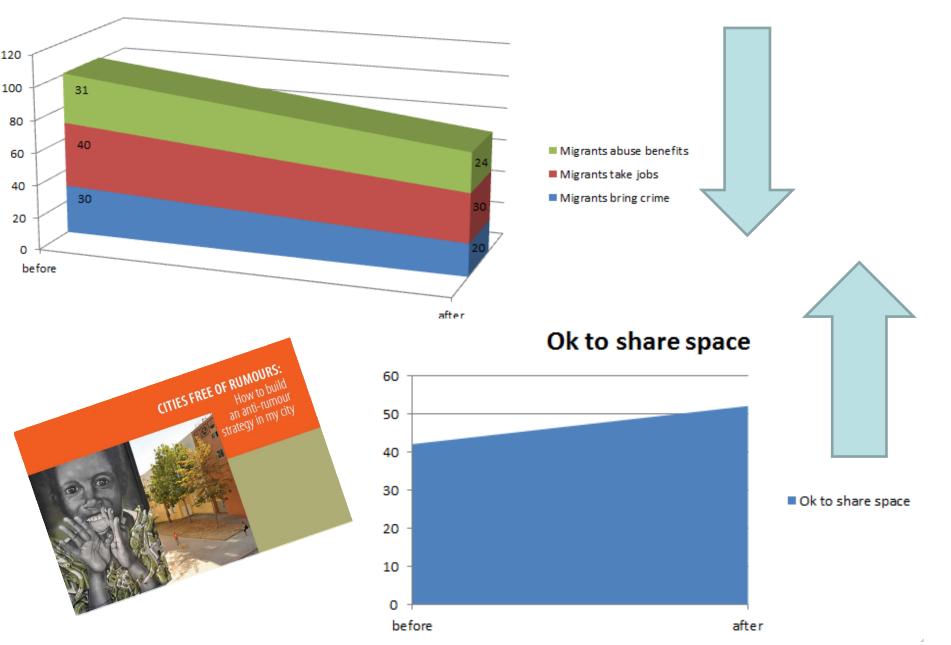


Note: Percentage of people who feel discriminated against. Source: ICC-questionnaires, BAKBASEL.



Myth-busting results





Impact evaluation of Intercultural cities

Positive effects of intercultural initiatives/projecte/policies at city society level in the area of social

Improved trust between population groups from different cultural backgrounds	31.5%		48.2%	5.69	6 14.8%
Better neighbourhood relationships	29.6%		48.2%	3.7% [.]	1.9% 16.7%
mproved openness and tolerance among he city population	20.4%		68.5%		<mark>3.7%</mark> 7.4%
Decreased intensity of conflicts	20.4%		44.4%	14.8%	20.4%
People with migrant/minority background eel they have the same rights and duties as other members of the city population	18.5%		51.9%	11.1%	18.5%
mproved urban safety	11.1%		55.6%	11.1% <mark>1</mark> .99	6 20.4%
Positive public image of diversity	11.1%		55.6%	11.1% <mark>1</mark> .99	6 20.4%
	Certainly	Probably	Probably not	Certainly not	Don't know

Source: Online survey among ICC coordinators of member cities



How to make interculturalism the dominating approach?